
Notifications

Types and Locations Notifications

Notification Center

All **app** related notifications live in the notification center.


see Utility Tray document for details.



Full Screen

Very important notification, it interrupts all activity.

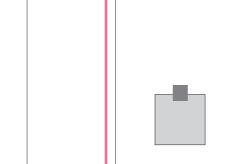
see Comms App document for details



Alert

Interrupts and requires an action before proceeding.

This document outlines what should be the default settings for each type of notification.



Passive

Appear and go away automatically.



Numerical update on icons in carousel.
Only for **app** related notifications.


see Paradigm Home document for details



Lock Screen

Reserved for **app** related notifications, they are present until phone is unlocked.

see Lock Screen document.



Status Bar

Icon or status expressed on status bar. Reserved for **system** related items.

see Status Bar document.

Full Screen Notifications



Full Screen

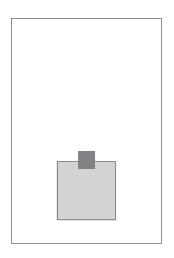
Very important notification, it interrupts all activity.

Application Notifications

Incoming Call (not including Voip app calls.) caller name or number, operator if recognizable action: decline / answer

Note: Applications must be able to handle entering and exiting from an incoming call interruption. This means that when a user finishes the call or decides to not answer, they are automatically returned to the app and state they were at when interrupted.

Badges Notifications



Badges

Numerical update on icons in carousel.
Only for **app** related notifications.

Application Notifications

Social Network app message/event

Email Incoming message

App View New information (eg. Bank app...)

Missed Call

Missed Call from Voip app (ie. Skype)

SMS Message

Calendar Event

Lock Screen Notifications



Lock Screen

Reserved for **app** related notifications, they are present until phone is unlocked. Some are full screen or partial screen depending on app type.

Application Notifications

Viewed as Partial Screen

Missed Call caller name or number, time

SMS Message sender, time, message content (preview)

Calendar Event title, time, location

Social Network app message sender & message preview, time

Email Incoming message sender & message preview, time

App View New information (eg. Bank app...) sender, info preview

Call from Voip app (ie. Skype) caller name or number

Application Notifications

Viewed as Full Screen

Alarm

alarm time (ringing & vibrating) action: snooze / dismiss


Timer

timer alarm (ringing & vibrating) action: ok

Incoming Call (not including Voip app calls.) caller name or number, operator if recognizable action: decline / answer

Alert Notifications





Alert

Interrupts and requires an action before proceeding.

Application Notifications

Call while filming with camera

caller name or number action: decline / answer

Call from Voip app (ie. Skype)

caller name or number action: decline / answer

Alarm

alarm time (ringing & vibrating) action: snooze / dismiss

Timer

timer alarm (ringing & vibrating) action: ok

Calendar Event

title, time, location action: ok / view

SMS Message

sender, time, message content (preview) action: ok / reply, ok / view (for longer message)

System Notifications

Security Warning

message (eg. are you sure you want to open...) action: continue / quit

Bluetooth Device Availability

list of wifi networks available to join action: select network, enter password / ignore

WiFi Network Availability

list of wifi networks available to join action: select network, enter password / ignore

Password Request

request

action: empty box with keyboard, ok / cancel

Low Battery

remaining battery time left action: ok / power save (if power save inactive)

Low Credit

remaining credit left action: ok / buy more(if top-up function on credit module is active)

Data Conflict

implications

action: override / cancel

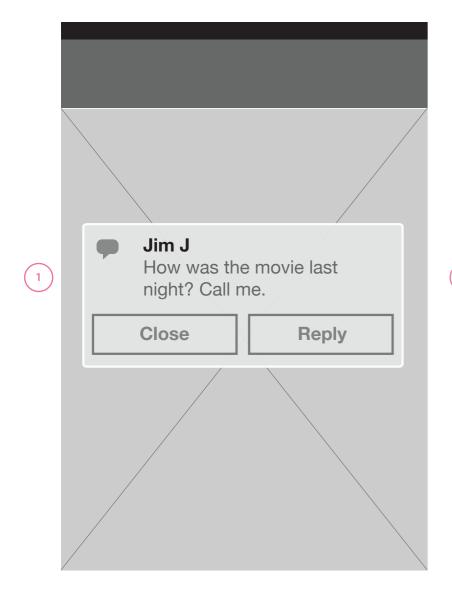
App Permission Request (eg. push notifications)

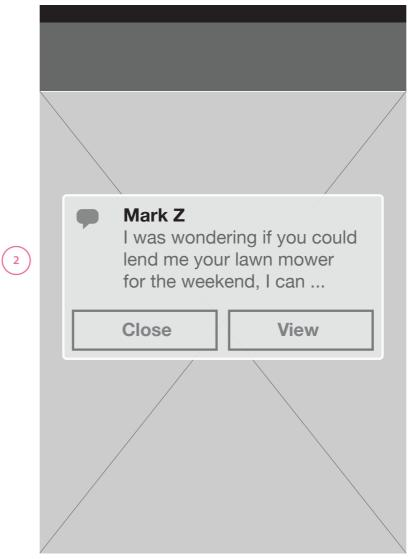
App name, implications action: don't allow / ok

Could be others here, list is in-progress.

Simple Alert Alert Notifications







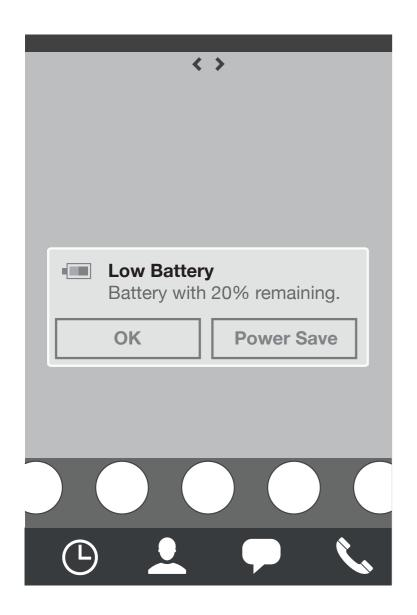
Text Length

- Short Message Notifications
 If the text message does not exceed three lines, the entire message should be viewable in the notification window.
- Long Message Notification

 If the text message exceeds three lines, it should be cut and the reply button should be a View button leading to viewing the full message in the respective application.

Simple Alert Alert Notifications



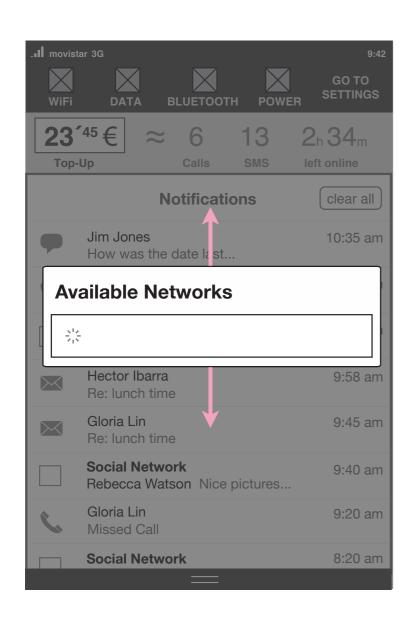




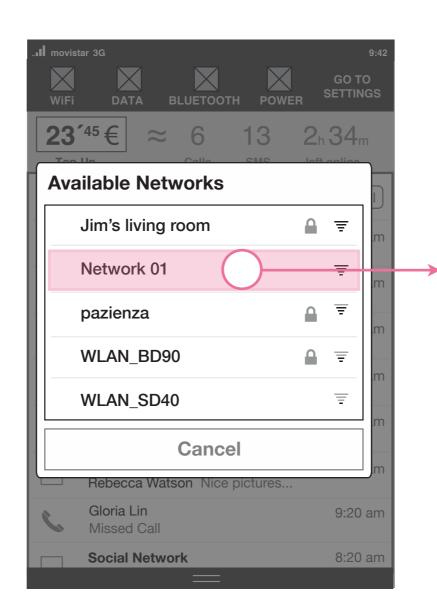
WiFi Window

Alert Notifications

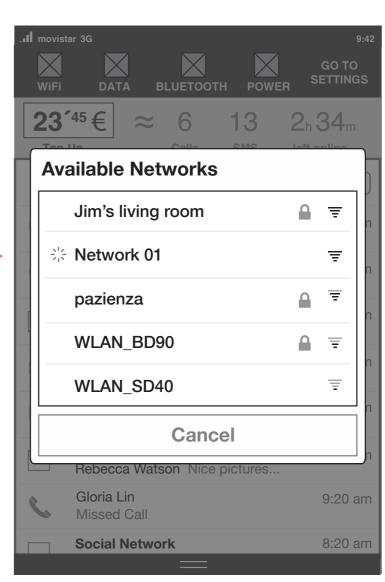




System searching for available networks



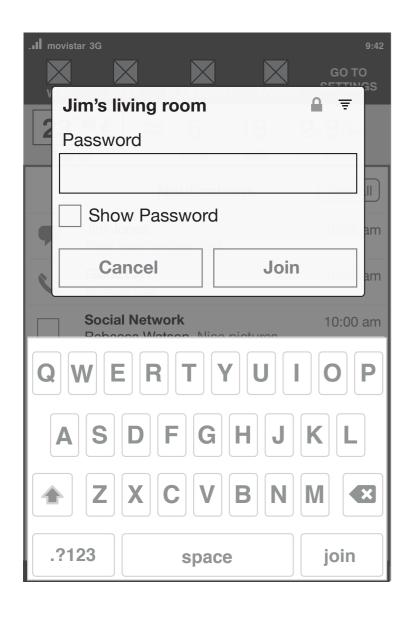
List of available networks ordered by connection strengths.

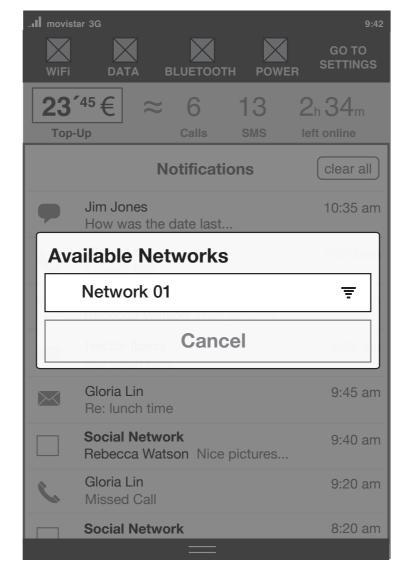


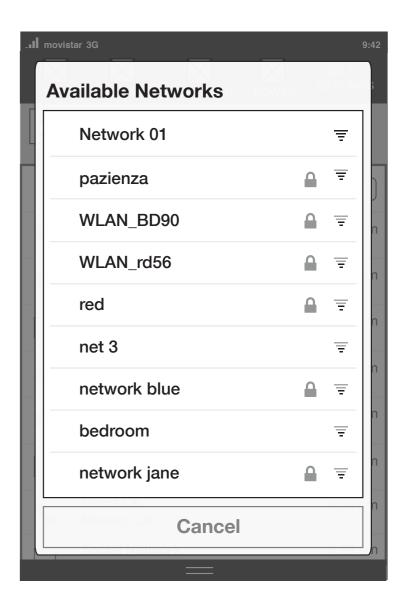
Device connecting to network

WiFi Window **Alert Notifications**









Network Password Entry Keyboard slides in from below

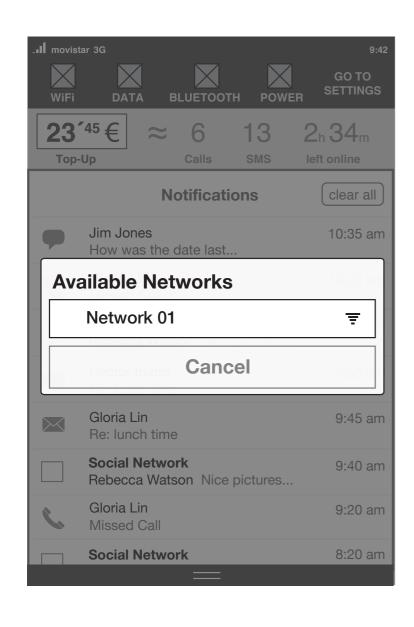
Short list - 1 item

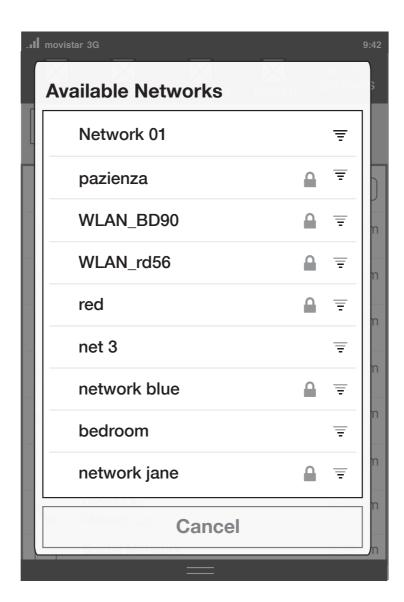
Long list - anything more makes list scrollable to reach it.

WiFi Window

Alert Notifications



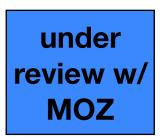


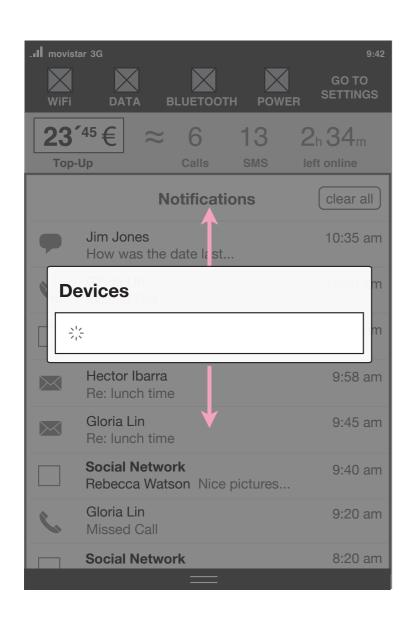


Short list - 1 item

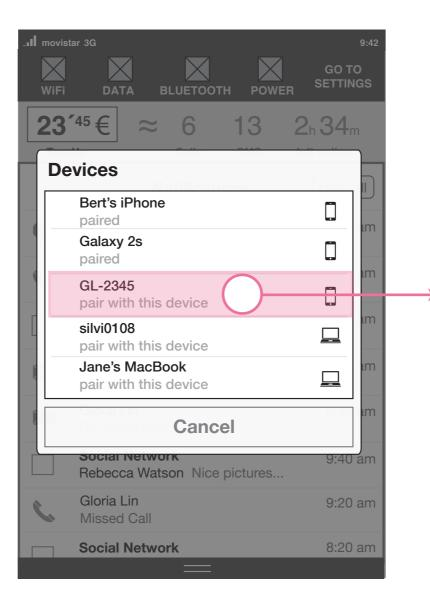
Long list - anything more makes list scrollable to reach it.

Bluetooth Window **Alert Notifications**





System searching for available devices

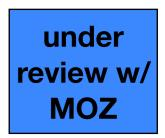


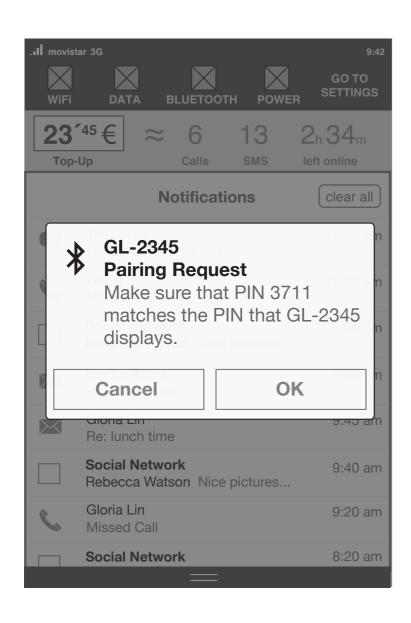
Device List with Bluetooth enabled devices.
User selects one



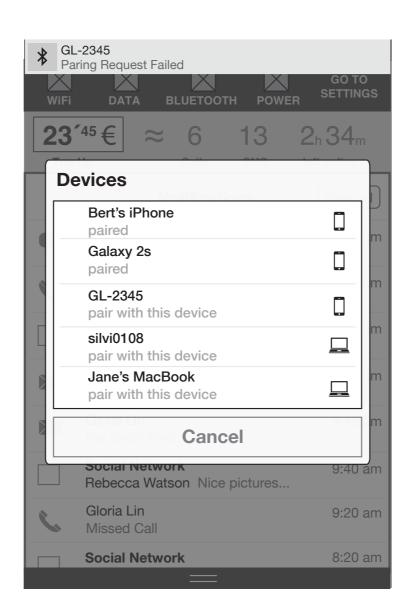
Device List with Bluetooth enabled devices.
Connection processing

Bluetooth Window **Alert Notifications**





Pairing Request




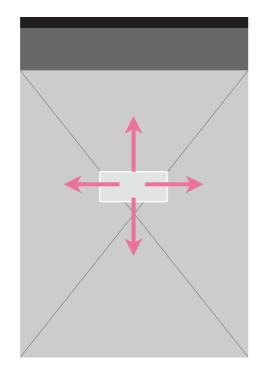
Device List with Passive Notification of Failed Pairing

Alert Window Animation

вотн

Alert Notifications



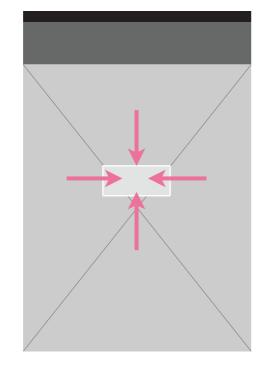







The alert notification opens from the center.








Close Animation

The alert notification closes back into the center.

Passive Notifications





Passive

Appear and go away automatically.

Application Notifications

Social Network app message sender & message preview, time

Email Incoming message sender & message preview, time

App View New information (eg. Bank app...) sender, info preview

System Notifications

Data Network connection Failure
application requires connection but could not
connect

Bluetooth Pairing Failure
phone has attempted to connect/pair but
connection has failed

Volume and Mute Status
When the volume buttons are pressed a
Passive Notification appears to provide feedback


on volume level.

Could be others here, list is in-progress.


Passive

Passive Notifications






Social Network MessageMessage Icon, sender name, Message
preview



Email Icon, sender name, Message Subject, Message preview




System Notification Message

Passive

Passive Notifications



Jim Jones Fwd: Sales Opportunity in Madrid
Hi Mike, I was passing by and wanted to know if we c...




- 1 Core & Trusted Application
 Application Icon, Sender, and Message
 Preview
- 2 **Un-trusted Application**Application Icon, Application name, rest is determined by application given available space.

Passive

Passive Notifications





For App Notifications: Tapping the Notification


Tapping on the notification when it appears sends a user to the full message or event view in the appropriate application.

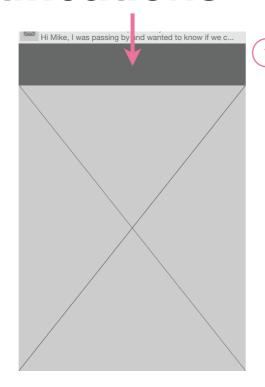
If it is a system notification, such as a a connection failure, this gesture is disabled.


Passive Window Animations

Passive Notifications






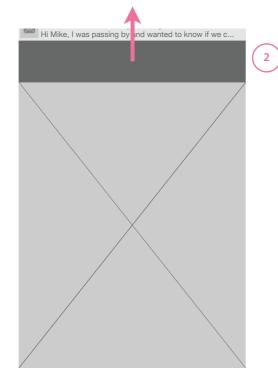





Reveal Animation

The passive notification slides down from the top and temporarily covers the status bar when a new notification comes in. It stays fixed for a second or so.



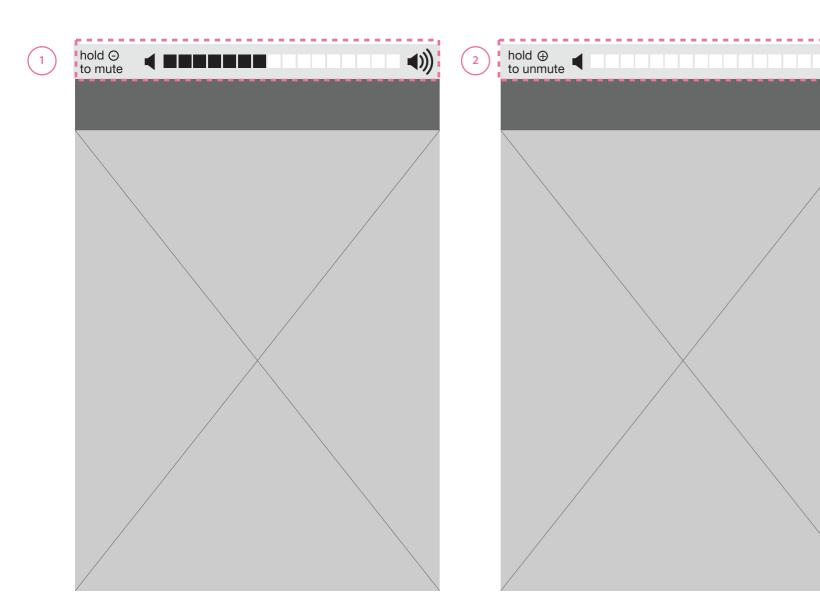




Close Animation

After a second or so, the notification slides up.

Volume and Mute Control Feedback Passive Notifications



Details

Volume Feedback

When the hardware volume buttons are pressed, and the user is not on the lock screen, a passive notification appears instantly indicating the volume level the user is adjusting to.

It also provides an indication how to mute the phone via hardware volume (if no physical silence switch is present).

Unmute Feedback

When the user mutes the phone, this passive notification appears instantly giving visual feedback and an indication of how to unmute the phone.

Thanks