

QMO, next

Prepared by: Aakash Desai

March 30, 2010



Summary

Problem

QMO was previously re-designed to make it easier for anyone to get involved with Mozilla QA, provide existing community members a chance to get better organized, and promote community projects/events. After a year of usage, the community has found the website to not uphold these goals. It is difficult to create and manage content, there are too many Drupal plugins/extensions installed and there is a lack of uniformity in the design of each page. The purpose of QMO.next is to fix these issues by implementing a solution that is lightweight, easy-to-use and allows the community to easily build the website on their own.


Release Goals

- 1. Implement Wordpress as the website's CMS
- 2. Create a tag-based management system to organize all content on QMO
- 3. Make each page on QMO.next intuitive and aesthetically pleasing
- 4. Port all documentation and QMO blog posts over to the new CMS



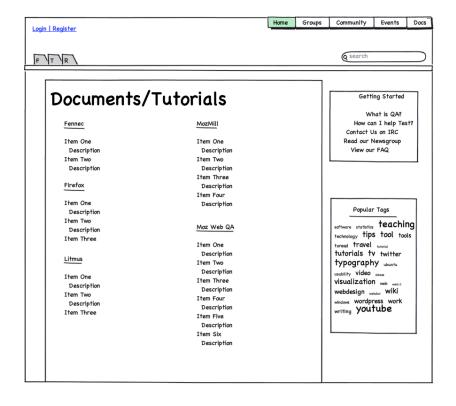
Implementation

Home Page



- 5. Get Involved Area: Horizontal list of titles and icons of groups through the use of a customized Sticky Post
- 6. Latest News: Blog entries created by QMO authors (i.e. admins)
- 7. Snippets Sidebar:
 - a. Getting Started: List of links to "doc" and "get_started" tagged blog posts created. The aggregation of these links can be used with Link Manager and an Aside
 - b. Upcoming Events: List of links of blog posts tagged "event" with associated date organized by earliest to latest respective to the current date. To do this, <u>Widget Logic Plugin</u> with the <u>Recent Post Widget</u> can be used
- 8. Nav Bar
 - a. Social Networking Links: Image links that direct to social networks such as Facebook, Twitter and a RSS feed
 - b. Login Link: Hyperlink that directs admins to a login screen. After they finish logging-in, access to the dashboard should be available via the standard WordPress dashboard bar
 - c. Search Field

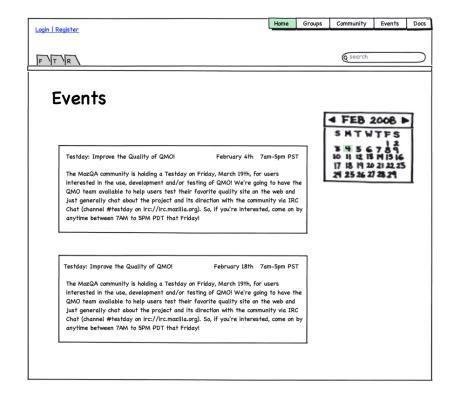
Docs Page



- 1. Docs Area: Page that lists "doc" tagged blog posts under each group. The page should aggregate newly created doc pages. if there are more than 10 items under each group, then show a hyperlink to a directory page for all documents associated under that group.
- 2. Snippets Sidebar
 - a. Getting Started: List of links for "doc" and "get_started" tagged blog posts created. The aggregation of these links can be used with Link Manager and an Aside
 - b. Popular: Tag Cloud widget that links users to search results page for the selected tag
- 3. Nav Bar
 - a. Social Networking Links: Image links that direct to social networks such as Facebook, Twitter and a RSS feed
 - b. Login Link: Hyperlink that directs admins to a login screen. After they finish logging-in, access to the dashboard should be available via the standard WordPress dashboard bar
 - c. Search Field


Events

Calendar Page



- Monthly Events Summary Area: List of "event" tagged blog posts dated for the selected month in the Event Calendar. The posts include the summary, title and date and are organized from earliest to latest respective to today's date. It should only show posts for the current month and not a 30-day window after the current date.
- 2. Snippets Sidebar
 - a. Events Calendar: Using the Calendar widget, "event" tagged blog posts can be parsed between months.
- 3. Nav Bar
 - a. Social Networking Links: Image links that direct to social networks such as Facebook, Twitter and a RSS feed
 - b. Login Link: Hyperlink that directs admins to a login screen. After they finish logging-in, access to the dashboard should be available via the standard WordPress dashboard bar
 - c. Search Field





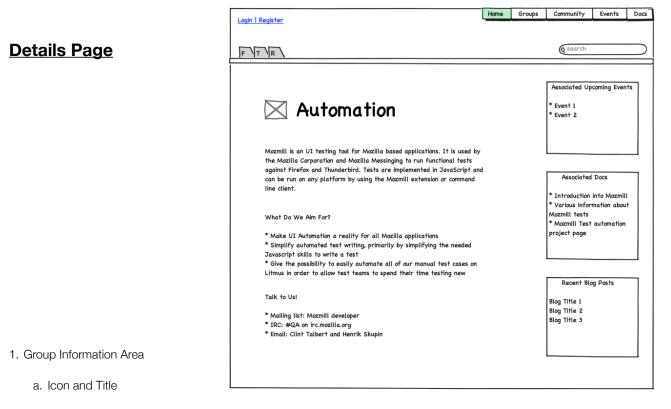
- 1. Event Information Area: Page that displays a singly "event" tagged blog entry
 - a. Title, Date and Time
 - b. Tags associated with this blog post
 - c. Description
- 2. Snippets Sidebar
 - a. Back to Calendar: Button that directs user back to the events page
- 3. Nav Bar
 - a. Social Networking Links: Image links that direct to social networks such as Facebook, Twitter and a RSS feed
 - b. Login Link: Hyperlink that directs admins to a login screen. After they finish logging-in, access to the dashboard should be available via the standard WordPress dashboard bar
 - c. Search Field

Groups

Directories Page



- 1. Listing of Groups
 - a. Each group summary aggregated from its respective details page
 - b. Each group icon aggregated from its respective details page
- 2. Nav Bar
 - a. Social Networking Links: Image links that direct to social networks such as Facebook, Twitter and a RSS feed
 - b. Login Link: Hyperlink that directs admins to a login screen. After they finish logging-in, access to the dashboard should be available via the standard WordPress dashboard bar
 - c. Search Field



- b. Summary of group and other descriptions editable by admins
- 2. Snippets Sidebar: A sidebar of <u>Recent Post Widgets</u> used in conjunction with the <u>Widget Logic Plugin</u> and constraints for each group of listings
 - a. Associated Upcoming Events: List of blog posts tagged "event" with associated date organized by earliest to latest respective to the current date
 - b. Associated Docs: List of blog posts tagged with "doc" and group title in alphabetical order
 - c. Recent Blog Posts: List of blog posts tagged with group title and NOT "event", "doc" and/or "group"
- 3. Nav Bar
 - a. Social Networking Links: Image links that direct to social networks such as Facebook, Twitter and a RSS feed
 - b. Login Link: Hyperlink that directs admins to a login screen. After they finish logging-in, access to the dashboard should be available via the standard WordPress dashboard bar
 - c. Search Field

Planet QMO Page

Login		Home	Groups	Community	Events	Docs		
FVTVR			Q search		\supset			
All Blogs Co	nversations					_		
Month	QMO Blog Post Title			Upcoming				
Date Year					vent Title			
				Date E	vent Title			
				Date E	vent Title			
	QMO - Author tagi	, tag2, tag		Date E	vent Title			
			-	Date E	vent Title			
Date	Tweet (or Facebook status) with #qmo		7	\	/			
Time	Author tag1, tag2, tag3			Subscriptions				
				person 1 RS	<u>is t E</u>			
Month Date	Blog Post Title		7	person 2 RS	<u>is t F</u>			
Year	blah blah blah			person 3 RS	<u>is t</u>			
				person 4 RS	<u>is F</u>			
				Popular	Topics			
	Author tag1, tag2	2, tag3		software stat				
			_	teaching technology	rips tool too	ls		

- 1. Blog Feed: An aggregated listing of blog posts from QMO's Blog, aggregated community member blogs and their twitter posts (aggregated as blog entries and tagged appropriately). The implementation of this feature can be used with the <u>RSS Widget</u>, <u>Twitter Tools Plugin</u> as well as some variation of <u>Facebook Status Plugin</u>.
 - a. Feed Filter: A set of buttons that filter what types of tagged blog posts are shown
 - i. All: When clicked, the page will show both conversations and blogs
 - ii. Conversations: When clicked, the page will show only blog posts tagged "twitter" or "facebook".

- iii. Blogs: When clicked, the page will show only QMO and aggregated blog posts and NOT blog posts tagged "twitter" or "facebook".
- 2. Snippets Sidebar
 - a. Upcoming Events: List of blog posts tagged "event" with associated date organized by earliest to latest respective to the current date. To do this, <u>Widget Logic Plugin</u> with the <u>Recent Post Widget</u> can be used.
 - b. Subscriptions: A listing of aggregated titles, description and links about community member's who are on our Planet QMO. We can implement this using the <u>RSS Feed</u> widget on WordPress
 - c. Popular Tags: Tag Cloud widget that links users to search results page for the selected tag
- 3. Nav Bar
 - a. Social Networking Links: Image links that direct to social networks such as Facebook, Twitter and a RSS feed
 - b. Login Link: Hyperlink that directs admins to a login screen. After they finish logging-in, access to the dashboard should be available via the standard WordPress dashboard bar
 - c. Search Field

Search Results Page

			Mozilla QA		
ogin_	Home	Groups	Community	Even†s	J
FVTVR			Q mozmill		_
Results for: mozmill					-
Content with "mozmill" Tag					
Groups					
"mozmill" and "group" tagged blogpost title					
permalink to the group detail blogpost					
Docs					
"mozmill" and "doc" tagged blogpost title					
permalink to the doc blogpost					
Events					
"mozmill" and "event" tagged blogpost title					
permalink to the event detail blogpost					
Content with "mozmill" String					
blogpost title					
where the phrase "mozmill" shows up on the page					
permalink to the blog					
blogpost title					
where the phrase "mozmill" shows up on the page					
permalink to the blog					

- 1. Search Results
 - a. Tags Found: On the start of a search, we should check to see if the non-case-sensitive term is a tag before starting a content search.
 - i. If it is a tag that is NOT a category tag (i.e. "doc", "event" or "group"), then display search results in a manner that is sorted by category first and then the tags not found search results.
 - ii. If it is a tag that is a category tag, then go to the page associate to that tag. For example, if a user searches for "event" (or the plural), then the user should be directed to the events page.
 - b. Tags not Found: search term will be crawled through the content on each webpage (including the titles). Results will be shown by page/blog title and permalink to the blog entry.
- 2. Nav Bar
 - a. Social Networking Links: links follow to social networks such as Facebook, Twitter and a RSS feed
 - b. Login Link: the hyperlink will direct admins to a login screen. After they finish logging-in, access to the dashboard should be available via the standard WordPress dashboard button.
 - c. Search Field